CDP SCORE REPORT - CLIMATE CHANGE 2023

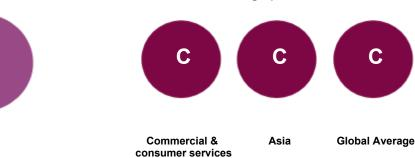


ALCONIX CORPORATION

		understand their
Region	Asia	understand their categories requir scoring levels. Ti
U		scoring levels. Th
Country/Area	Japan	progress towards through benchma peers, in order to Climate Change additionally recei
		through benchma
		peers, in order to
Questionnaire	General	
Questionnaire	General	Benerit upon regi
		Report upon requ contact your acc
Activity Group	Commercial & consumer services	· · · ·
		contact.

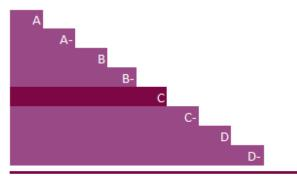
The CDP Score Report allows companies to understand their score and indicate which categories require attention to reach higher scoring levels. This enables companies to progress towards environmental stewardship through benchmarking and comparison with peers, in order to continuously improve their Climate Change governance. Investors will additionally receive a copy of the CDP Score Report upon request. For further feedback please contact your account manager or your key CDP contact.

Your CDP score



Average performance

UNDERSTANDING YOUR SCORE REPORT



ALCONIX CORPORATION received a C which is in the Awareness band. This is the same as the Asia regional average of C, and the same as the Commercial & consumer services sector average of C.

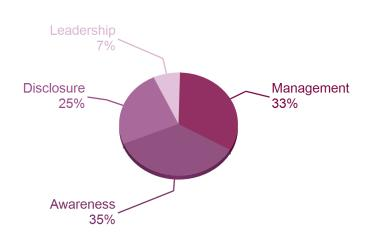
Leadership (A/A-): Implementing current best practices Management (B/B-): Taking coordinated action on climate issues Awareness (C/C-): Knowledge of impacts on, and of, climate issues Disclosure (D/D): Transported bast climate issues

Disclosure (D/D-): Transparent about climate issues

ACTIVITY GROUP PERFORMANCE

Commercial & consumer services

Your company is amongst 35% of companies that reached Awareness level in your Activity Group.



A sample of A-list companies from your Activity Group:

APPLUS Services

MITIE Group

Secom Co., Ltd.

*Please note that the peer group average scores are compiled with only investorrequested company scores CDP SCORE REPORT - CLIMATE CHANGE 2023

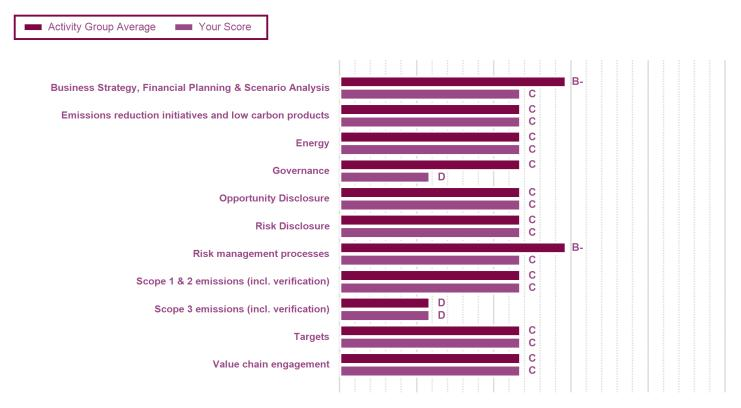
CATEGORY SCORES



If a company scored a C or below, they will not have been scored for Management or Leadership points (the dark purple line represents this).

Please download the 'CDP Scoring Introduction' for more information.

CATEGORY SCORES BENCHMARKING



Scenario analysis Yes, quantitative

Each category score in the bar chart represents the progression within each scoring level. Some categories have not been included for category score breakdown as either not enough questions feed into these categories to give a representative score or they are not scored at both Management and Leadership levels. Scoring categories are groupings of questions by topic. They are sub-groups of the 2023 questionnaire modules and are consistent across all sectors. Weighting applied to each category varies across sectors to highlight the areas most important to environmental stewardship in specific sectors.

To find out more about category weightings for each sector, please download the <u>'CDP Scoring Categories and Weighting'</u> documents.